

NEW Viking® Electrically Heated Pumps

Electric heat, now available on Viking Universal Seal series cast iron pumps, can be used as an alternative to heating with hot oil or steam.

- Lower installation costs in remote locations when steam or hot oil is not available or requires long piping runs.
- Reduced environmental costs by eliminating hot oil leaks.
- Reduced energy costs with heat source in pump vs. external heat tracing.
- Simplified service by eliminating hot oil or steam pipe connections.
- Improve safety by eliminating hot oil or steam leaks.



Capacity to 155 M³/Hr (685 GPM)

Pressure to 14 Bar (200 PSI)

Viscosity 0.1 to 440,000 cSt (28 to 2,000,000 SSU)

Temperature to +232°C (+450°F)



Viking® Advantages

Why Electric Heat?

To melt solid material in the pump prior to startup, Viking pumps are available with traditional jacketing to circulate steam or hot oil, or with built-in electric heat cartridges. Electric heat cartridges offer a number of advantages over steam, heat transfer oils or electric heat tracing, including:

- Precise temperature control to just above melting point, compared to steam or hot oil which use higher temperatures to compensate for heat loss through long piping runs.
- Allows specific temperatures for specific products no need for separate heating systems.
- Minimizes energy use heaters shut off when setpoint is reached, compared with steam or hot oil in constant circulation.
- Eliminates heat loss on long steam or hot oil piping runs to remote pumps.
- Eliminates possibility of heat transfer oil leakage.
- Eliminates possibility of cracked jackets due to steam condensate freezing.

Viking Temperature Control System

Viking's electrically heated pumps include the heat cartridges and a ½" NPT port for a temperature sensor. Temperature control can be accomplished using your plant-standard controllers, or using Viking's temperature control system. The Viking system includes a thermocouple and thermowell adapter, and a controller which powers all heat cartridges on one pump. Features include:

- Closed loop PID control to provide fast yet effective time to temperature with minimal overshoot.
- User-adjustable temperature setpoint, up to a preset maximum. The controller is ordered with preset maximum temperature of either 150°F, 250°F, 350°F or 450°F; or 65°C, 120°C, 175°C or 230°C, corresponding to the temperature-based rotor clearances on the pump.
- A relay output changes state when the setpoint is reached, to alert the operator, or to prevent a pump from being started until the asphalt is melted.

Note: The Viking temperature control system is designed only for asphaltic materials. For other materials, multiple controllers and thermocouples may be required for zone control within the pump. Consult factory.

Product features and examples of customer benefits:

By installing Viking's new electrically heated pump, you could lower your total cost of ownership by up to \$36,000*. If you are interested in learning more about how to achieve

this type of savings, we encourage you to find out more about how Viking's Electrically Heated pump could be applied in your facility.


	Value of Benefits	Customized Savings	Comments:							
Reduce installation & maintenance expense										
Lower installation costs in remote locations when steam or hot oil is not available or requires long piping runs	\$26,000		One time savings - Cost of material and installation of insulated pipe/hangers. (\$110/ft for 1" insulated pipe and hangers * 200 feet) + (40 hours or one 8-hour week to install 200 feet of pipe * labor rate of \$100/hour) + cost of new hot oil system (if applicable)							
Provides expansion flexibility	\$5,000		One time savings - Cost of new hot oil system or steam boiler							
Eliminates the hot oil system or steam for this application	\$2,750		Yearly savings - Cost of new oil, dispose of used oil, time to change oil. (\$55/gallon for new heat transfer fluid x 50 gallons)							
Simplified service due to the lack of hot oil or steam connections	\$200		Cost & time associated with isolating pump & disconnect steam/hot oil piping. (2 hours to isolate & disconnect piping (steam) * labor rate of \$100/hour)							
Reduce energy costs										
Eliminate heat loss through piping	\$570		Yearly savings - Annual heat loss cost per foot of steam or hot oil pipe with 90% efficient insulation = \$2.85 per foot * 200 feet pipe							
Reduces environmental costs by eliminating hot oil or steam piping	\$1,600		Savings per occurrence - (16 hours or two 8-hour days labor to clean up spill * labor rate of \$100/hr) + \$ fine amount due to oil spill (if applicable)							

* DISCLAIMER:

The intent of this document is to compare the value of the product or service alternatives based on customer inputs such as the customer's prioritized needs, product or service conditions, and other factors. The analysis uses various assumptions and estimates, some of which may be subjective or inaccurate,

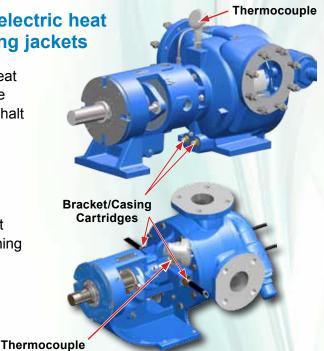
and may not take into account all relevant factors. Accordingly, there are no warranties, guarantees or assurances that the results shown can or will be achieved, and actual results may be significantly different from the results shown.

How Does it Work?



Pump is heated by electric heat cartridges vs. heating jackets

- Patented design uses heat cartridges installed in the head to quickly melt asphalt throughout the casing.
- Heat cartridges located on bracket or casing heat area behind the rotor, to ensure sufficient heating in the shaft bushing and stuffing box.



Performance

		Port Size ①		Nominal Rating		Head	Watts / Cartridge	Bracket / Casing	Watts / Cartridge	Total
Pump Size		ln.	mm	GPM	M³/Hr	Cartridges	(Head)	Cartridges ④	(Bracket or Casing) ④	Watts
H124E		1.5 ②	38	15	3.4	1	75	2	100	275
HL124E	HL124EH	1.5 ②	38	50	11	1	75	2	100	275
K124E	K124EH	2 ②	50	90	20	3	130	2	150	690
KK124E	KK124EH	2 ②	50	120	27	3	130	2	150	690
L124E	L124EH	2 ②	50	210	48	2	350	2	250	1,200
LQ124E	LQ124EH	2.5 ③	65	210	48	2	350	2	250	1,200
LL124E	***	3 ③	75	140	32	2	375	2	250	1,250
LS124E	LS124EH	3 ③	75	230	52	2	375	2	250	1,250
Q124E		4 ③	100	300	68	3	500	2	350	2,200
QS124E		63	150	500	114	3	500	2	350	2,200
N324E	N324EH	6 3	136	685	155	2	900	2	350	2,500

Note: Maximum temperature for standard pump 450°F / 232°C. Higher temperatures can be handled, consult factory.

- ① Port sizes are inch standard, not metric design or size. Consult factory for other port sizes.
- ② Ports are tapped for standard (NPT) pipe.
- 3 Ports are suitable for use with Class 125 ANSI cast iron flanges or flange fittings.
- 4 N-size, cartridges located on the casing.

Specifications

Heat Cartridges (included with pump)

Multiple heat cartridges per pump, with different cartridge lengths, diameters and watt ratings, depending on pump size. Total watts per pump in the performance table. All heaters are 240 VAC, 1 Phase, 50/60 Hz.

Materials:

Incoloy® outer sheath, PFA moisture seal, Brass NPT fitting

Leads:

Two - fiberglass-insulated leads rated to 842°F / 450°C for temperature resistance (H-QS sizes, 36" lead length) (N size, 72" lead length) in flexible stainless steel hose for abrasion resistance. Two leads extend 12" past end of SS hose. Normal practice is to wire all cartridges to local junction box at pump, with one cable to controller.

Agency Approvals:

UL, CSA, VDE, CE

Incoloy® is a registered trademark of Special Metals Corporation.

Thermocouple (included with control system)

Type J thermocouple with thermowell in weather-resistant housing with ½" MNPT fitting to mount in pump.

Controller (included with control system)

Enclosure:

1/16 DIN, NEMA 4X / IP66 for panel mount

Mains power:

240 VAC, 1 phase, 50/60 Hz

Heater Output:

15A NO-ARC, Form A

Control Algorithm:

PID with preset bandwidths

"Setpoint Achieved" Relay Output:

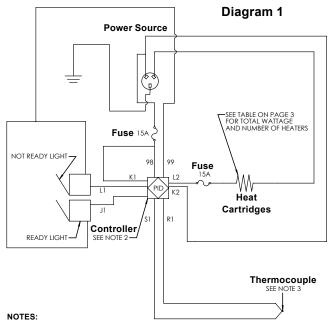
Mechanical relay, 5A, Form A

Agency Approvals:

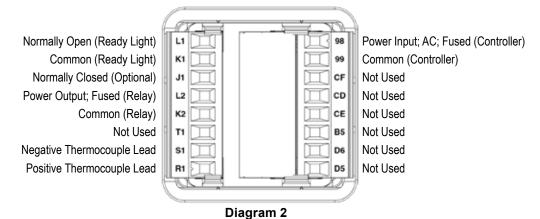
UL, CSA, CE, RoHS, W.E.E.E., FM

Warning!

Use National Electric Code (NEC) or other country-specific standard wiring and safety practices when wiring and connecting this controller to a power source and to electrical sensors, heaters or peripheral devices. Failure to do so may result in damage to equipment and property, and/or injury or loss of life.



- 1. 240V SINGLE PHASE AC, 50/60 HZ.
- 2. SEE DIAGRAM 2 FOR TERMINAL DEFINITIONS; VALID ONLY FOR VIKING PUMP SUPPLIED CONTROLLERS.
- 3. STANDARD THERMOCOUPLE TYPE J, CONSULT FACTORY FOR OTHER TEMPERTURE MONITORS.
- 4. N-SIZE REQUIRES RELAY (INCLUDED IN "N" CONTROL SYSTEM) REFER TO TSM 630.4 FOR WIRING DIAGRAM.



For more information, contact your local Authorized Viking Pump Distributor or contact Viking at:



A Unit of IDEX Corporation

VIKING PUMP, INC.

A Unit of IDEX Corporation 406 State Street

Cedar Falls, Iowa 50613-0008 U.S.A.

Telephone: (319) 266-1741 Fax: (319) 273-8157

E-mail: info.viking@idexcorp.com Web site: www.vikingpump.com

CANADA Windsor, Ontario

Phone: (519) 256-5438 Fax: (519) 256-5070 www.vikingpumpcanada.com

EUROPE

Shannon, IrelandPhone: +353 (61) 471933
Fax: +353 (61) 475046
www.vikingpumpeurope.co.uk

LATIN AMERICA

Mexico D.F., C.P. Phone: +52 (55) 5255-1357 Fax: +52 (55) 5255-1356

Brazil - Sao Paulo Phone: +55 (19) 3871-3500 Fax: +55 (19) 3871-6400

ASIA-PACIFIC GROUP Singapore

Phone: +65-6763-6633 Fax: +65-6764-4020 www.idexfmt-asia.com

China - Shanghai Phone: +86-21-5241-5599 Fax: +86-21-5241-8339 www.idexfmt-asia.com

China - Beijing Phone: +86-10-6566-9090 Fax: +86-10-6567-5152 www.idexfmt-asia.com

China - Guangzhou Phone: +86-20-3886-6156 Fax: +86-20-3886-2776 www.idexfmt-asia.com

India - Mumbai Phone: +91-22-66780049/53 Fax: +91-9820334270 www.idexfmt-asia.com

ASIA-PACIFIC GROUP

China - Chengdu Phone: +86-28-86767458 Fax: +86-28-86767468 www.idexfmt-asia.com

China - Suzhou Phone: +86-512-62833000 Fax: +86-512-62833010 www.idexfmt-asia.com

Korea - Seoul Phone: +82-19-9134-1110 Fax: +82-2-556-0788 www.idexfmt-asia.com

Australia & New Zealand Phone: +61 0 4577 4534

Fax: +61 0 448 480 640 www.idexfmt-asia.com

MIDDLE EAST IDEX Middle East FZE

Dubai, UAEPhone: +971-4-299-1095/1097
Fax: +971-4-299-1069
www.idexfmt-asia.com

© Viking Pump, Inc. 9/2011 | Form No. 431-D

